

CLERK OF CIRCUIT COURT
CLERK OF COUNTY COURT
COUNTY AUDITOR
COUNTY RECORDER
CLERK TO THE BOARD OF COUNTY COMMISSIONERS

590 S COMMERCE AVE SEBRING FL 33870-3867 PHONE (863) 402-6565 FAX (863) 402-6768

# **MEMORANDUM**

Date: **31-Dec-20** 

To: Commissioners

From: Heather Woods, MS, CIA, CRMA, CISA

**Director of Compliance and Internal Audit** 

Re: CARES Program – Clerk of Courts Update

The Highlands County Clerk of Courts Compliance and Internal Audit Department is focused on ensuring each CARES Grant Program approved case is reviewed efficiently, concerns are communicated to the BOCC, cases are accurate and complete and are then recommended for payment. A component of this process is ongoing monitoring of several key performance indicators (KPIs). These KPIs ensure effective and efficient tracking and management of the Clerk of Courts CARES Grant Program review and payment process. We are providing these KPIs and the attached charts to give up-to-date information regarding the Clerk of Courts ongoing role in the CARES Grant Program.

Clerk of Courts CARES Grant Program KPIs – End of Day 12-30-2020 – Phase I

	Total Applications in the BOCC Review Process	Total BOCC Approved Cases	Total Cases Reviewed by Audit	Cases Pending Audit Review
Individual	1,537*	1,638*	1,638*	0
Business	648*	672*	672*	0
Community	12	12	12	0

\*Business and individual figures for "Total BOCC Approved Cases" and "Total Cases Reviewed by Audit" are greater than "Total Applications in the BOCC Review Process" due to case status changes. There are cases that were approved by BOCC staff then the approved case status was removed and later changed back to approved or may later be denied/closed. This results in these cases being approved by the BOCC staff and reviewed by Audit twice or denied/closed cases being included in the approved and reviewed count.

			% of Total BOCC Approved	% of Reviewed Cases	% of Outstanding Reviewed
	Checks	Checks Pending	Cases Paid/Approved for	w/Concerns Sent to	Cases w/Concerns Sent to
	Issued	for 12/30/2020	Payment	BOCC	ВОСС
Individual	1,532	1	93.6%	11.5%	0.0%
Business	645	0	96.0%	22.0%	0.0%
Community	12	0	100.0%	8.3%	0.0%



# Clerk of Courts CARES Grant Program KPIs - End of Day 12-30-2020 - Phase II

	Total Applications in the BOCC Review Process	Total BOCC Approved Cases	Total Cases Reviewed by Audit	Cases Pending Audit Review
Individual	469	522	522	0
Business	117	124	124	0
Community	3	3	3	0

	Checks Issued	Checks Pending for 12/30/2020	% of Total BOCC Approved Cases Paid/Approved for Payment	% of Reviewed Cases w/Concerns Sent to BOCC	% of Outstanding Reviewed Cases w/Concerns Sent to BOCC
Individual	466	2	89.7%	17.8%	0.0%
Business	115	2	94.4%	18.5%	0.0%
Community	3	0	100.0%	33.3%	0.0%

### Clerk of Courts CARES Grant Program KPIs - End of Day 12-30-2020 - Phase III

		Total BOCC		
	Total Applications in the	Approved	Total Cases Reviewed by	Cases Pending Audit
	<b>BOCC Review Process</b>	Cases	Audit	Review
Individual	263	299	299	0
Business	75	75	75	0

	Checks Issued	Checks Pending for 12/30/2020	% of Total BOCC Approved Cases Paid/Approved for Payment	% of Reviewed Cases w/Concerns Sent to BOCC	% of Outstanding Reviewed Cases w/Concerns Sent to BOCC
Individual	250	10	87.0%	14.7%	0.0%
Business	52	21	97.3%	1.3%	0.0%

### **KPI Notes:**

**Total Applications in the BOCC Review Process**: This includes applications that are in first review, second review, final review, approved by the BOCC staff or paid.

**Total BOCC Approved Cases**: These are cases which have been approved by the BOCC and are the population of cases the Clerk's Internal Audit Department is reviewing and recommending for payment, or already paid.

% of Reviewed Cases w/Concerns Sent to BOCC: These are all cases that had a concern identified and were sent back to the BOCC point of contact for research and/or correction.

**% of Outstanding Reviewed Cases w/Concerns Sent to BOCC**: These are cases that had a concern identified and were sent back to the BOCC point of contact for research and/or correction and are still pending feedback from the BOCC staff.



#### A few additional items of note:

• The prior weeks check totals and the current week's pending check totals are noted below.

<u>Pr</u>	<u>iase i</u>						
0	Business:	prior:	\$1,896,500	current: \$	0 tota	al: \$1	1,896,500
0	Individual:	prior:	\$2,311,500	current: \$	1,500 tota	al: \$2	2,313,000
0	Community:	prior:	\$ 172,850	current: \$	0 tota	ม: <u>\$</u>	172,850
					total paid:	\$4	1,382,350
<u>Ph</u>	iase II						
0	Business:	prior:	\$ 276,000	current: \$	7,000 tota	al: \$	283,000
0	Individual:	prior:	\$ 697,500	current: \$	3,000 tota	al: \$	700,500
0	Community:	prior:	\$ 12,500	current: \$	0 tota	al: <u>\$</u>	12,500
					total paid:	\$	996,000
Б.							
<u>Pr</u>	<u>iase III</u>						
0	Business:	prior:	\$ 126,000	current: \$	5,000 tota	al: \$	131,000
0	Individual:	prior:	\$ 376,500	current: \$	15,000 tota	al: <u>\$</u>	391,500
					total paid:	\$	522,500

 Self-Certification prior weeks check totals and the current week's pending checking totals are noted below.

Grand total paid:

\$5,900,850

Business: prior: \$ 729,000 current: \$ 3,000 total: \$ 732,000
 Individual: prior: \$2,469,000 current: \$ 7,500 total: \$2,476,500
 Grand total paid: \$3,208,500

- The Clerk of Courts Internal Audit Department has reviewed all BOCC approved cases in phases I, II & III for business, individual and community applicants. As well as, all BOCC approved self-certifications for business and individual grant recipients that received funds in phase I or II.
- Attached graphs include data from all phases and self-certifications.

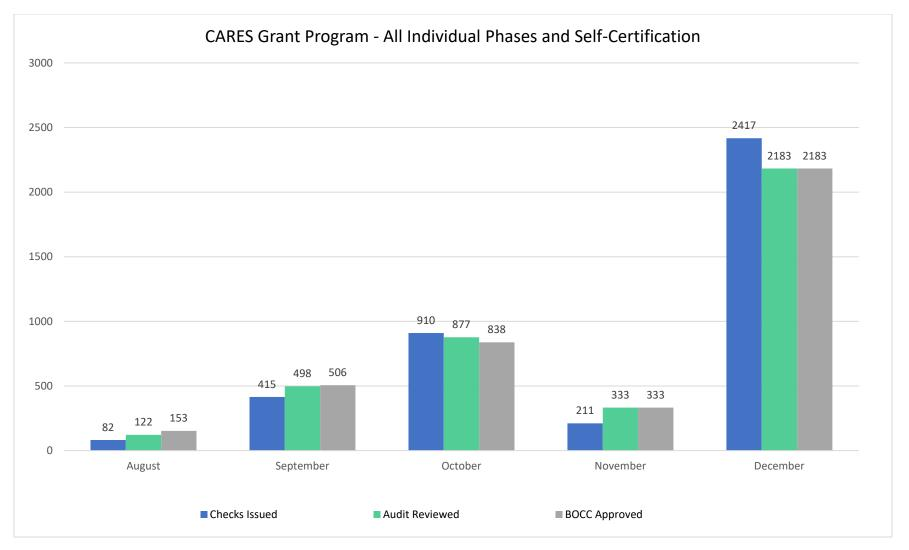
If there are any questions or concerns please feel free to contact our office.

Thank you.

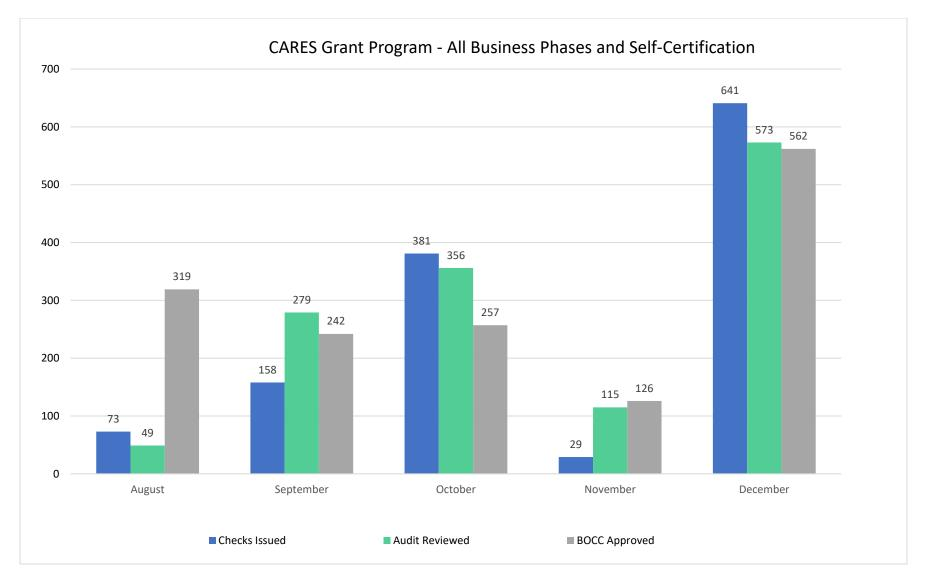
#### w/attachments

cc: Randy Vosburg, County Administrator
Laurie Hurner, Assistant County Administrator
Jerome Kaszubowski, Clerk of Courts
Latosha Reiss, Emergency Management Manager

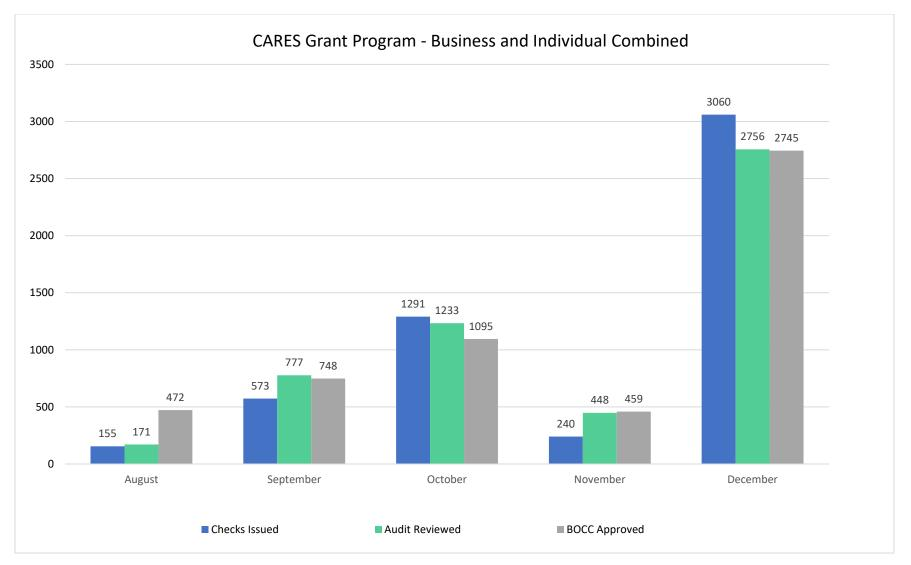




Data shown is the activity for individual grants since the inception of the BOCC CARES Grant Program. The month of December is greatly increased as a result of the self-certification component of the CARES Program.



Data shown is the activity for business grants since the inception of the BOCC CARES Grant Program. The month of December is greatly increased as a result of the self-certification component of the CARES Program.



Data shown is the activity for individual and business grants since the inception of the BOCC CARES Grant Program. The month of December is greatly increased as a result of the self-certification component of the CARES Program.